#### COMPARATIVE ECONOMICS OF USING BIOMASS AND NATURAL GAS FOR CO-GENERATION OF STEAM AND POWER FOR PROSPECTIVE INDUSTRIAL ENTERPRISE IN BELARUS

#### Alfred Wong

Arbokem Inc., Canada arbokem@arbokem.com

**Abstract.** Belarus relies now almost entirely on imported natural gas because it has no indigenous supply of natural gas or petroleum. Any adverse changes in external economics and/or politics could affect the pricing of industrial steam and power substantially. In 2007, expected rapid convergence of the price of Belarus-purchased natural gas price with that of the European Union and devaluation of the Belarusian ruble were causing substantial national economic concern. Although the longer-term pricing of natural gas imported from Russia has now been largely resolved, there is no certainty that government subsidization of energy prices in special Free Economic Zones (FEZ) could be and would be available continually. Reliable economical supply of steam and power is required for successful operation of the prospective industrial enterprise to manufacture agri-paperboard in Grodno FEZ. An analysis of the historical and forecast pricing trends of imported natural gas for generation of steam and power for industrial uses has shown the superior economy of using indigenous biomass over imported natural gas.

Keywords: bioenergy, co-generation, natural gas, wood wastes.

#### Introduction

Belarus (population: 9.5 million; total area: 207,600 km<sup>2</sup>) is a land-locked country located in the northeastern region of Europe. It is characterized by forested plains, with considerable marshland. The forest cover in Belarus is about 1/3 of the total land [1]. The total stock timber has been estimated to be ~1.3 billion m<sup>3</sup>. Cropping accounts for about 27 % of the land use.

A new enterprise is being developed in the Free Economic Zone (FEZ) of Grodno ( $\Gamma$ родно) oblast to manufacture food-grade paperboard for export to the EU. The fibrous raw material would be locally-available surplus wheat straw and flax straw. At full production, the output is projected to be 60,000 tonnes of agri-pulp<sup>TM</sup> paperboard (syn. agri-paperboard) annually. The net demand of energy of the proposed factory would be 865,000 GJ steam and 53,000 MWh electric power. The manufacturing technology to be deployed would be based on a novel proprietary zero-pollution concept [2; 3].

One of the critical issues in the project realization is the supply of energy. Although the new enterprise would be offered concessionary pricing for natural gas and electric power in the Grodno FEZ, there remains considerable uncertainties about the stability of energy pricing for the economic viability of the agri-paperboard manufacturing operation. This study was undertaken to investigate the relative merits of co-generating energy based on imported Russian natural gas and surplus indigenous biomass.

#### **Energy supply**

Belarus has little or no domestic sources of fossil fuels [4]. As shown in Figure 1, the usage of coal for the operation of its heat and power generation facilities has largely been discontinued during the past two decades. The generation of electricity has steadily become more dependent on natural gas imported from Russia since the early 1990s. In 2006, natural gas constitutes more than 75 % of the total fuel balance in Belarus [5].

Sednin and Bogdanovich [5] have reported that Belarus electric power generation consists mainly of regional condensing power plants (~47 % of installed capacity) and combined heat and power plants (>50 % installed capacity). A certain amount of electricity is also imported from Ukraine from time to time. Thus, the price of steam and power purchased from the Grodno FEZ energy provider can be expected to be directly dependent on the future pricing stability of natural gas imported from Russia. In late 2008, the Belarusian government announced that a new nuclear power generation facility would be built in Ostrovets region (Grodno oblast) for planned start up is 2016 [7]. The power output would be 2,000 MW, equivalent to ~25 % of the Belarus power demand in 2006. The projected pricing of electricity delivered from the nuclear power plant has not yet been disclosed.

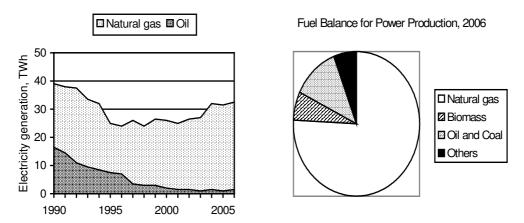


Fig. 1. Electricity generation by fuel in Belarus (data adapted from [5; 6])

The price of imported natural gas has been a contentious political and economic issue between Belarus and Russia since 2006, when Gazprom (the dominant Russian natural gas supplier) decided to terminate price subsidies to all CIS importers [8; 9]. The new Gazprom pricing for CIS customers would thus become identical to that for EU importers. It was widely recognized that any abrupt transition of Belarus gas price to EU gas price would have bankrupted the national economy of Belarus almost immediately.

The pricing trend of Russian natural gas delivered to the border in Germany and in Belarus is given in Figure 2. Contrary to the views of many vocal critics in the EU, the Gazprom gas pricing policy is actually quite "transparent" as the price at the German border has been tied closely to that of Brent crude oil for more than a decade. See Figure 3.

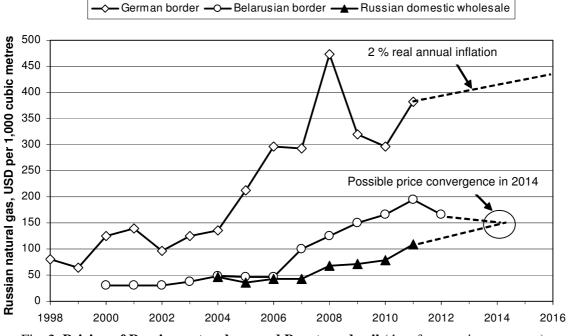


Fig. 2. Pricing of Russian natural gas and Brent crude oil (data from various sources)

In the ensuing price negotiations, threats of Russian curtailment of gas supply to Belarus, and corresponding Belarusian disruption of transit of Russian gas to the EU were made frequently during the past few years. In 2007, Belarus has reached an agreement with Russia to allow the imported natural gas price to rise steadily to the EU market price by 2011 [9]. Because of the severe global economic downturn in 2008 – 2009, the Energy Ministry of Belarus undertook to re-negotiate with Gazprom to delay the price convergence in 2011 [10 – 13]. The outcome of the negotiation with Gazprom in late 2011 was a) a fixed pricing of 165.60 USD per 1,000 m<sup>3</sup> for 2012, b) convergence with domestic Russian pricing (wholesale; adjusted for delivery to Belarusian border) in 2014 under the aegis of the Union State framework, and c) the sale of Beltransgaz (OAO «Белтрансгаз») to

Gazprom for 2.6 billion USD [14 - 16]. The trajectory given in Figure 2 suggests that the average industrial-user pricing in Russia could reach about 150 USD per 1,000 m<sup>3</sup> by 2014. It is interesting to contrast the different paths taken by Belarus and by Ukraine [17] in resolving the price of imported Russian natural gas.

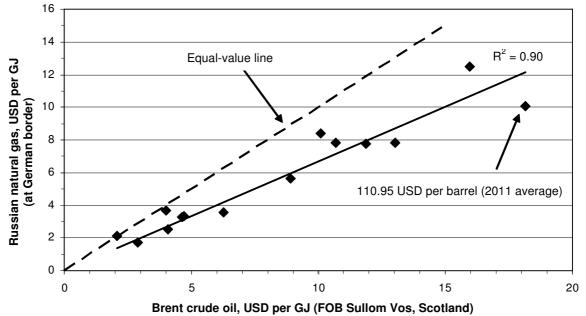


Fig. 3. Relative pricing of Russian natural gas and Brent Crude oil on energy content basis, 1998-2011 (Russian natural gas: 37.83 GJ per m<sup>3</sup>; Brent crude oil: 6.12 GJ per barrel; yearly average data adapted from http://indexmundi.com/commodities/)

Wood waste is already used in Belarus for (co-) generation of steam and power [18]. The wood waste production in Belarus has been estimated to be about 1 million m<sup>3</sup> annually [19], or about 420,000 oven-dried tonnes, at a nominal coniferous wood density of 420 kg dry per green m<sup>3</sup>. The use of cereal straw for co-generation is less preferable than that of wood residues as the high mineral content of straw (especially K, Si and Cl) would cause severe operational problems in the combustion process [20].

In view of continuing the unsatisfactory energy supply situation, the President Lukashenko has announced additionally a new national goal of resolving the energy independence issue within 5 years [21].

#### **Co-generation at the proposed manufacturing enterprise**

In view of the evolving political and economic situation inside and outside of both Belarus and Russia, there is an ever-present economic risk for the proposed enterprise to buy steam and power, or natural gas from the Grodno FEZ authority at the "offered concessionary low prices" which is subsidized additionally by the Belarus State. Thus, the proposed manufacturing enterprise needs to consider a practicable alternative supply of energy.

Table 1 shows the comparative annual expenditure for fuel purchase (2011 basis) by the proposed manufacturing facility. Even at a higher capital cost, the co-generation approach using locally-available biomass would certainly be a more secure energy alternative. Because the agri-paperboard would be sold as "super-green" products in the crucial markets in Germany and the UK, the value of "100 % green energy" used in product manufacturing is of significant importance for marketing. As the "purchase energy" is produced from fossil fuel, i.e., natural gas, this energy supply option would not qualify under this marketing regime.

During the past decade, there has been an upsurge in the use of wood pellets for fuelling of industrial and district-heating boilers in the EU [26; 27]. The driving force has been the reduction of the emission of greenhouse gases, as the burning of wood-pellet fuel is considered to provide essentially net zero  $CO_2$  emission. It is interesting to note that the average 2011 price of wood-pellet

fuel [27], on the basis of energy content, was nearly the same as that of Russian natural gas at the German border.

Table 1

Fuel	Russian natural gas	Indigenous wood wastes	
		18 GJ per dry tonne [23] or	
Gross calorific value of fuel	37.83 GJ per 1,000 m <sup>3 a</sup>	9 GJ per green tonne (at 50 %	
		moisture content)	
Unit fuel cost (2011 year end	$165 \text{ USD per } 1,000 \text{ m}^3 =$	18.54 USD per green tonne $^{b}$ =	
estimate)	4.36 USD per GJ	2.06 USD per GJ	
Total fuel cost (based on total			
1.44 million GJ demand	~6.3 million USD	~3 million USD	
annually)			

### Estimation of energy costs for proposed Belarus industrial enterprise

<sup>a</sup> Higher heating value [22].

<sup>b</sup> Belarusian Rubles (BYR) 85,700 per green tonne wood wastes, as estimated from i) BYR 50,000 per green tonne wood wastes (nominal quotation from Public Company Ivatsevichi «Ивацевичи» in Slonim, Grodno oblast, Belarus, April, 2010), ii) 2011 average exchange rate: 4,623 BYR = 1.00 USD [24], and iii) Industrial Producer Price Index = 171.4 %, from December, 2010 to December, 2011 [25]

In accordance with the EN 14961-2 specifications, the raw material for the manufacture of wood pellets for the EU market would effectively need to be high-quality "white wood", i.e., completely free of bark. In principle, the use of higher-quality wood wastes for wood pellet production could compete against the use of same material for co-generation in support of agri-paperboard manufacture. Table 2 illustrates that the "agri-paperboard" option would afford substantially higher national benefits than the "wood pellet" option. In both instances, the final product would be exported entirely to the EU.

Table 2

Raw material (wood wastes)	Wood wastes use in export manufacturing business	Business benefits	National benefits
• "White wood" or equivalent grade for wood pellet production (in practice, lower bark- containing grades may be used for co-	<ol> <li>Wood pellet.</li> <li>Primary product: 89,000 tonnes wood pellets at 10 % moisture content.</li> <li>Representative 2011 CIF Sweden pricing at 140 EUR per tonne [23].</li> <li>Estimated number of full-time jobs &lt;10.</li> </ol>	Annual revenue: ~13 million EUR.	<ul> <li>Incremental export revenue provided by the "agri- paperboard" business option: ~ 19 million EUR (or about 27 million USD).</li> <li>Incremental full- time jobs created by the "agri- paperboard" business option: ~90.</li> </ul>
<ul> <li>generation).</li> <li>Supply: 160,000 green tonnes at 50 % moisture content.</li> <li>Calorific value: 9 GJ per green tonne.</li> <li>Nominal value: 2.1 EUR million (at 13.32 EUR per green tonne; See Table 1; 6,432 BYR = 1.00 EUR [24]).</li> </ul>	<ol> <li>Agri-paperboard.</li> <li>Wood wastes for co-generation to supply 1.44 million GJ of energy (including 15 % losses), for in-factory uses.</li> <li>Primary product: 60,000 tonnes agri-paperboard.</li> <li>Product valuation at representative 2011 pricing of 535 EUR per tonne for brown kraft linerboard pricing in the EU market [28].</li> <li>Estimated number of full-time jobs ~105.</li> </ol>	Annual revenue: ~32 million EUR.	

The accruable national benefits of the "agri-paperboard" option could be increased by at least 27 million USD annually. It may be noted that the pricing of specialty agri-paperboard was set to be equivalent to that of commodity brown kraft linerboard. In practice, the value for agri-paperboard could be expected to be much higher in the EU market place because of its superior marketable attributes, viz., zero-pollution pulp and paperboard manufacturing process, 100 % usage of "green" energy, and zero usage of wood pulp fibres. The actual marginal economic benefits could thus be substantially higher.

## Concluding Remarks

The installation of own biomass-based on-site co-generation facility is projected to afford longerterm satisfactory pricing stability of required energy. The capital investment of a biomass-fired cogeneration system is recognized to be somewhat higher than that of a natural gas-fired co-generation system. In the Grodno oblast, the extensive forest industry is particularly well positioned to supply surplus woodworking waste materials for any regional biomass co-generating operations. On the basis of fuel cost alone, the economy of biomass-based co-generation would be superior to that of naturalgas fired co-generation. In comparison to the use of wood wastes for the export production of wood pellets, the use of similar-quality wood wastes for co-generation in support of agri-paperboard manufacturing would afford substantially greater benefits in terms of export revenue and job creation, from a national perspective (AK38628W3).

# References

- 1. Atroschanka, O.A. and Minkevich, S.I., 2003. Forestry inventory system in Belarus. Proceedings XII World Forestry Congress, September 21-28, 2003, Quebec, Canada.
- 2. Lasis, E., Rupkus, J., Taube, D., Reineks, A., Wong, A., Wu, S. and Schneider, C., 2008. Cereal straw for the co-manufacture of paper, energy and chemical products in Ukraine. Proceedings 4th International Conference on Biomass for Energy, September 22-24, 2008, Kiev, Ukraine.
- 3. Wong, A. and Camacho Ochoa, M., 2010. Use of surplus wheat straw for the development of community-scale manufacturing enterprises in Mexicali, Mexico. Paper presented at the FIBRATEC 2010 Conference, Havana, Cuba, November 29 December 3, 2010.
- 4. Energy Information Administration. Belarus Energy Profile. United States Government Official Energy Statistics, 2009, Washington (DC), USA. [online] [12.10.2010]. Available at: http://tonto.eia.doe.gov/country/
- 5. Sednin, A. and Bogdanovich, M., 2009. CHP system development in Belarus: tackling the next challenge. Cogeneration & On-Site Power Production, vol. 10, no. 4, 2009. [online] [05.05.2009]. Available at: http://www.cospp.com/display\_article/321142/122/CRTIS/
- 6. International Energy Agency. IEA Energy Statistics, 2008, Vienna, Austria. [online] [08.08.2008]. Available at: http://www.iea.org/statistics/index.htm
- Anon., 2008. State Commission chooses Ostrovetskaya site to construct Belarus' nuclear power plant. Energy Ministry of the Republic of Belarus, December 20, 2008, Minsk, Belarus. [online] [20.12.2008]. Available at: http://www.minenergo.gov.by/en/news/.
- 8. World Bank,2006.. Belarus: Addressing challenges facing the energy sector. Report 43559. Infrastructure Department, Europe and Central Asia Region, Washington (DC), USA.
- 9. Yafimava, K. and Stern, J., 2007. The 2007 Russia-Belarus Gas Agreement. Oxford Institute of Energy Studies, January, 2007, Oxford, UK.
- Belarusian Telegraph Agency, 2009. Belarus urges Gazprom not to allow gas price hike in 2010. October 6, 2009, Minsk, Belarus. [online] [06.10.2009]. Available at: http://www.belta.by/en/news/econom/?id=430147
- 11. RIA Novosti, 2009. Belarus asks Gazprom to review gas prices for 2010. November 13, 2009, Moscow, Russia. [online] [07.04.2010]. Available at: http://en.rian.ru/exsoviet/20091113/156815196.html
- 12. Tarr, D., 2010. Export restraints on Russian natural gas and raw timber: What are the economic impacts? CEPE Working Paper No. 74, 2010, ETH, Zurich, Switzerland.
- 13. Yafimava, K., 2010. The June 2010 Russian-Belarusian Gas Transit Dispute: a surprise that was to be expected. Oxford Institute of Energy Studies, July, 2010 Oxford, UK.

- 14. Belarusian Telegraph Agency, 2011. Gazprom: gas price for Belarus at \$165.6 per 1,000 cubic meters in 2012. November 25, 2011 Minsk, Belarus. [online] [09.02.2012]. Available at: http://news.belta.by/en/news/econom/?id=668030
- 15. RIA Novosti, 2011. Russia to offer domestic gas price to Belarus by 2014. November 25, 2011, Moscow, Russia. [online] [09.02.2012]. Available at: http://en.rian.ru/world/20111125/169032805.html
- 16. RIA Novosti, 2011. Belarus gets \$2.5 bln from Gazprom for 50 pct stake in Beltransgaz. December 1, 2011, Moscow, Russia. [online] [09.02.2012]. Available at: http://en.rian.ru/world/20111125/169216985.html
- 17. International Network for Sustainable Energy, 2008. Belarus vision for sustainable energy. Hjortshøj, Denmark. [online] [06.07.2009]. Available at: http://www.inforse.org/europe/pdfs/Belarus-vision.pdf
- 18. Food and Agriculture Organization of the United Nations, 2000. Belarus forest facts, Rome, Italy. [online] [06.07.2009]. Available at: http://www.fao.org/forestry/countru/57025/en/blr/
- 19. Miles, T.R., Miles, jr. T.R., Baxter, L.L., Bryers, R.W., Jenkins, B.M. and Oden, L.L., 1995. Alkali deposits found in biomass power plants: A preliminary investigation of their extent and nature. Summary Report. National Renewable Energy, Laboratory, Golden (CO), USA.
- 20. UKRINFORM, 2012. Third Gas War: War of Annihilation. The National News Agency of Ukraine March 2, 2012. [online] [06.03.2012]. Available at: http://www.ukrinform.ua/
- Belarusian Telegraph Agency, 2010. Energy independent Belarus within five years. March 26, 2010. [online] [26.03.2010]. Available at: http://www.belta.by/en/news/president?id=508490
- 22. International Energy Agency, 2004. Energy Statistics Manual. Paris, France. Annex 5.
- Maksimuk, V.V., Antonova, Z.A., Kursevich, V.N. and Fesko, V.V., 2008. Properties of solid fuels in Belarus. Proceedings 4th International Conference on Biomass for Energy, September 22-24, 2008, Kiev, Ukraine.
- 24. National Bank of the Republic of Belarus, 2012. Exchange Rate Statistics 2011. Minsk, Belarus. [online] [09.02.2012]. Available at: http://www.nbrb.by/engl/statistics
- 25. National Statistical Committee of the Republic of Belarus, Indicators 2011. Minsk, Belarus. [online] [09.02.2012]. Available at: http://belstat.gov.by/homep/en/indicators/
- 26. Sikkema, R., Steiner, M., Junginger, M. and Hiegl, W., 2009. Development and promotion of a transparent European pellets market creation of a European real-time pellets atlas: Final report on producers, traders and consumers of wood pellets. HFA Holzforschung Austria, Vienna, Austria.
- 27. Junginger, M., 2011. International trade of wood pellets prices, trade flows and future trends. Paper presented at the EU BIONET III Workshop: Biomass trade – focus on solid biomass. April 14, 2011, Espoo, Finland.
- 28. PaperAge, 2012. The PIX Packaging Benchmark Index in the European market (per metric ton). [online] [02.01.2012]. Available from http://www.paperage.com/foes/packaging.html \*\*